

TABLE OF CONTENTS

INTRODUCTION

Our vision	5
Our 2023 key figures	7
LATOUR CAPITAL	
SUSTAINABILITY APPROACH	
Sustainability roadmap	13
Sector initiatives	14
ESG governance	16
Climate commitments and initiatives	18
D&I commitments and initiatives	20
SUSTAINABILIY IN LATOUR	
CAPITAL'S PORTFOLIO	
Engagement strategy	25
Data collection and ESG reporting	32
Climate	34
Biodiversity	40
Diversity and inclusion	42
APPENDIX	
Latour Capital ESG performance score-card	45
Statement on Principal Adverse Impact Indicators	46
Cross-reference table	49
Contacts	50

^{*}This report complies with the provisions of the Decree of application n°2021-663 of 27 May 2021 of article 29 of the Energy-Climate Law, and presents the main achievements of Latour Capital as well as those of our investments regarding ESG issues over the year 2023.



LATOUR CAPITAL



As a professional investor, Latour Capital sees itself as a catalyst for change in the companies it invests in. Enabled by our unique operational ESG approach, we combine financial performance with sustainable business models. Since the launch of Latour Capital's sustainability initiative in 2017, we have been aiming to improve our ESG performance year by year. This year's edition of our sustainability report translates the efforts we have been leading as a shareholder with our portfolio companies but also our standalone efforts as a responsible financial actor.

Some of our 2023 ESG achievements include:

- > The first results of our decarbonization strategy, concrete reductions in CO₂ emissions for some of our Latour Capital III portfolio companies,
- > The multiplication of sustainability linked loans in the credit mechanisms used for the acquisition of portfolio companies (two in 2023),
- > Enhanced ESG operational support, improving the granularity of our approach with quarterly ESG monitoring,
- > The materialization of our Article 8 fund with its first investments promoting three ESG characteristics: decarbonization, health & safety, and value sharing,
- > Latour Capital ESG team's growth, recruitment of a full time ESG analyst to assist the work of our ESG Director.



Moving forward, Latour Capital remains dedicated to advancing its ESG performance, building on the achievements made thus far. This commitment extends to our internal operations as an investment fund, as well as our collaborative efforts with portfolio companies and key stakeholders.

Some of our key projects for 2024 include:

> Climate, decarbonization and biodiversity:

We will pursue the work already launched with portfolio companies and extend it to new acquisitions: building decarbonization pathways and identifying corresponding action plans to reduce CO₂ emissions. We also plan to urge more companies to work towards the SBTi certification and accompany our SBTi committed companies towards the validation of their objectives. We are also looking into the acquisition of digital solutions to further sharpen our climate and biodiversity analysis, at all steps of the investment process.

> ESG-linked margin ratchets:

In line with the progress made in 2023, we aim to further extend sustainability-linked loan mechanisms in our investment processes seeing the head start such mechanisms enable in terms of target setting and ESG performance reporting.

> Societal engagement:

We are looking to establish a framework to increase and perpetuate Latour Capital's societal engagement.

> Data collection:

We are working to establish a digital tool to improve and centralize our data collection processes, including on ESG matters.

> CSRD readiness:

We will pursue the active support of our portfolio companies as they prepare for CSRD reporting requirements: guiding them in understanding these obligations and connecting them with appropriate external support prior to their inaugural CSRD reports.

Our 2023 KEY FIGURES

LATOUR CAPITAL IS A FRENCH PRIVATE EQUITY FIRM WITH OVER €3BILLION IN ASSETS UNDER MANAGEMENT. WITH ITS ENTREPRENEURIAL MINDSET AND OPERATIONAL EXPERTISE, LATOUR CAPITAL ACQUIRES MAJORITY OR MINORITY STAKES IN HIGH GROWTH FRENCH AND EUROPEAN COMPANIES.



Latour Latour Latour Latour Capital I Capital II Capital III **Capital IV** (€306M) (€827M) (€1,2Bn*) Closing expected Raised in 2012 and Raised in November Raised in November mid-2024, fully invested in 7 2015 and fully invested 2020 and invested 1 investment made and companies between in 6 companies in 8 companies 1 investment finalized 2011 and 2015. between 2015 and 2019. at the end of 2023. early 2024. FUNECAP GROUPE 2 (and **SULO**° **PRIMONIAL** OAKBNATION EDG santiane (March 2024) 14 Kandelium Oak Nation (Latour Capital II) exited our portfolio in

March 2024. Conversely, two new companies were acguired: Gutor (2023) and EDG (March 2024). The former is a manufacturer of Uninterruptible Power Supply (UPS) systems for industrial applications (Schneider Electric carve-out) and the latter is a digital transformation and marketing services provider.

In addition, a second investment in Funecap was made in 2023 (Latour Capital IV).

OMNI-PAC Groupe RG hygie

FUNECAP

GUTOR

Latour Capital Management

OUR SFDR FUND CLASSIFICATION

Latour Capital I

Article 6

Latour Capital II

Article 6

Latour Capital III

Article 6

Latour Capital IV

Article 8

Meets most of Article 8 requirements on a voluntary basis

Promotes 3 ESG characteristics:

- > Decarbonization
- > H&S of workers
- > Value sharing mechanisms

100% of our AUM take ESG criteria into account

GENERAL

Assets under management

Years of experience

Number of employees (31.12.23)

GOVERNANCE



team* received an ESG bonus

an ESG training *excluding partners

of bonus was awarded in 2023

team attended

CLIMATE/CARBON

SBTI committed companies

(Primonial, Sulo, Groupe RG)

Part of the ICI

AUM-DETAILS

Share of companies active in the fossil fuels sector

ESG RECOGNITIONS

Policy governance and strategy

Direct private equity ****

Confidence building measures ****

LATOUR CAPITAL DIVERSITY

December 23



37,5%

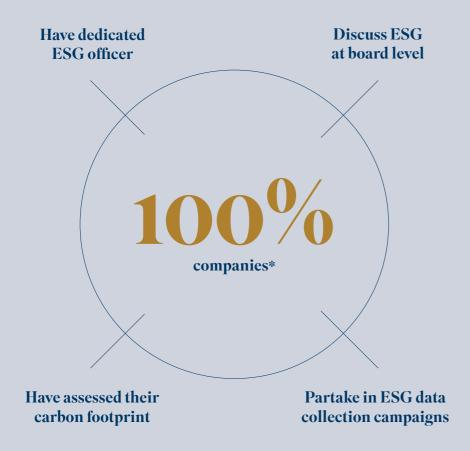


37.5%

* As of December 31st 2023

Portfolio Companies

ENGAGEMENT



* Companies in the portfolio at 01/01/2023

PERFORMANCE

GOVERNANCE

88%

of companies have a code of ethics

2

companies have a Sustainability-Linked Loan mechanism in place

SOCIA

7 621

Number of total employees

25%

Companies with employee survey (FTE/headcount)

3,3

Average rate of work-related accidents (per million hours worked)

50%

Companies have profit sharing shemes for employees

CYBERSECURITY

100%

have measures in place related to information security

DIVERSITY

14%

Average board diversity

8%

Average share of women in top 10 renumeration

16%

Average gender pay gap

CLIMATE

1501524 tCO2eq

Total portfolio GHG emissions

Scope 1&2: 330 138 Scope 3: 1171 386

3

companies committed to SBTi (33%)

Primonial, Sulo, Groupe RG





SUSTAINABILITY ROADMAP

Sustainability for 2030

In line with our operational DNA, we systematically consider ESG issues alongside business considerations, integrating ESG and holistic risk management policy in all steps of our investment process. Stemming from our entrepreneurial mindset we accompany portfolio companies on their growth trajectories, actively collaborating with them to enhance their ESG maturity. To guide our action plans with portfolio companies, we have elaborated a Sustainability Strategy for 2030. Our vision of a sustainable business builds on three core values: decarbonizing activities, ensuring a healthy and safe environment, and maximizing value-sharing. The three pillars of our strategy serve as both our primary areas of focus during the pre-investment phase analysis and our guiding principles throughout the holding period.

Decarbonization:

In line with the objectives of the Paris Agree-



ESG REPORT | 2023

Latour's

sustainability

approach

ment, Latour Capital works towards stabilizing its emissions and that of portfolio companies on the global average temperature rise

well below 2°C from pre-industrial levels, with a strong determination to cap warming at 1.5°C. Latour Capital has been assisting portfolio companies in the construction of decarbonization strategies and identification of corresponding action plans to this end. We also encourage our portfolio companies to obtain SBTi certification for their decarbonization pathways and track their GHG emissions on a quarterly basis.



Health and safety of workers:

Another key focus for Latour Capital is ensuring a healthy and safe workplace for all workers.

For all its portfolio companies, Latour Capital requires H&S policies are established to limit risks to a minimum. We also track health & safety KPIs across all portfolio companies with our yearly ESG questionnaire and do so on a quarterly basis for industrial companies with more material health & safety risks.




Value sharing mechanisms:

We consider it crucial to ensure fair remuneration, as such we have made it our priority to en-

sure portfolio companies establish value sharing mechanisms to redistribute wealth in a topdown manner. This KPI is tracked on a yearly basis through our ESG questionnaire. To date 50% of our portfolio companies have such value sharing mechanisms in place.

SECTOR INITIATIVES

SINCE THE LAUNCH OF LATOUR CAPITAL'S ESG INITIATIVE IN 2017, WE HAVE BEEN GROWING OUR ENGAGEMENT IN THE PRIVATE EQUITY SUSTAINABILITY ECOSYSTEM, MULTIPLYING OUR MEMBERSHIPS IN ESG INITIATIVES. WE HIGHLY VALUE ENGAGING IN SUCH ASSOCIATIONS, WHERE WE CAN BENCHMARK OUR PERFORMANCE AGAINST INDUSTRY STANDARDS AND EXCHANGE INSIGHTS WITH PEERS.



2011

France Invest

Latour Capital signed the France Invest charter in 2011. Since then, they have grown their implication through various working groups.

2020

France Invest

Latour Capital signed the France Invest Charter for Growth and Parity.

2022



Latour Capital became a member of the International Climate Initiative.

RESPONSIBLE INVESTING

■ PRI Principies for Line Principies for Line

2023

Latour Capital became a signatory of the United Nations Principles for Responsible Investment in 2012.

DIVERSITY

CLIMATE

¬Invest

France 7

Latour Capital joined the France Invest Sustainability Commission, a forum of exchange with peers. Latour Capital notably partakes in the decarbonization working group.





ESG-related governance and oversight

Latour Capital's ESG approach is supported and led by one senior partner, Didier Gaudoux. Its implementation and coordination is handled by the ESG team composed of an ESG Director: Quentin Faulconnier, and an ESG analyst: Audrey Seignat (recruited in 2024). This last recruitment was one of Latour Capital's key commitments, broadening its bandwidth to two fully dedicated FTEs.

In addition to defining Latour Capital's ESG strategy and the internal procedures enabling its implementation, the ESG team is in charge of the **strategy's operational deployment with portfolio companies**. The ESG team is responsible for training members of the investment team to ensure that the ESG policy is properly understood and implemented. Indeed, it is the role of the investment team to echo the work of the ESG team, notably when

the ESG performance is discussed at the quarterly Supervisory Board/Board of Directors.

To ensure the integration of ESG considerations at all levels, Latour Capital integrated ESG objectives into its remuneration policies. The objectives apply at portfolio company level and include the respect of ESG criteria in pre-investment analysis and during the holding phase, as well as the management company's own ESG performance. The partnership decides of the distribution of such an ESG bonus yearly when 50% of objectives are reached. In 2023, 80% of the bonus was obtained.

Our ESG policy guides Latour Capital's approach and details the method with which ESG is integrated at every step of our investment process. It is available on our website.

80%
ESG bonus obtained



Didier Gaudoux
Senior Partner



Quentin Faulconnier ESG Director



Audrey Seignat ESG Analyst



Lilia Kadri Compliance Manager

TRAINING OF TEAMS 10008

ATELIER 2 TONNES

Latour Capital is committed to providing its employees with continuous training opportunities. As such, a sustainability training is provided every semester to the entire team, it is either led by the ESG team or mobilizes external experts.

Our last training to date took place in December 2023, giving our teams the opportunity to discover decarbonization pathways through the Atelier 2tonnes simulation. This "business game" originates from the observation that in order to limit the rise in temperature to well below 2°C above pre-industrial levels as stated in the Paris Agreement, we need to reduce greenhouse gas emissions to 2 tCO₂eq per inhabitant per year by 2050 (~5x less than current levels in France).

The workshop aims to quantify the reductions associated to various individual and collective actions. The game thus builds a decarbonization pathway all the way to 2050 using recognized scientific databases to assess the participants' chosen levers of actions. The game's operational approach resonated with us because its detailed quantification of emissions and year-by-year development of decarbonization strategies aligns with our operational support of portfolio companies.



CLIMATE COMMITMENTS AND INITIATIVES

With the environmental and systemic disruptions anticipated from climate change, Latour Capital has made it a **priority to best mitigate its impact and adapt to global warming**. This translates through Latour Capital's own actions and the priority to assist our portfolio companies in their decarbonization strategies.

Latour Capital calculated its GHG emissions in 2022 and is in the process of recalculating it. These primary results are as follow: 263 tCO₂eq/year with purchasing (mostly of services) as the main source of emissions. We proceeded to carry an energy audit of our offices, which enabled us to draw an energy consumption and GHG reduction action plan.

Some key measures established include energy saving measures, a waste-sorting system and awareness-raising campaigns on eco-responsibility.

Aware of the challenge that climate change represents and the role of investors in the transition to a low-carbon economy, we joined the International Climate Initiative and became an active member of the France Invest 'decarbonization working group' of the Sustainability Commission. This workshop provides us with a forum for exchange with our peers on best practices and feedback from experience.

263 tCO₂eq/YEAR

SULO & SBTI

SULO®



Decarbonization being one of the three pillars of our 2030 Sustainability strategy, we have made it a priority for all portfolio companies to not only measure their carbon footprint, but also build decarbonization pathways which are compliant with the Paris Agreement. To this end, we provided all portfolio companies with a training on the Science-based targets initiative (SBTi) during one of our ESG-days organized for portfolio companies' ESG officers in March 2023. We addressed the framework's functioning and the steps towards obtaining the certification. We also developed and shared dedicated tools to support our portfolio companies in setting.

At the end of 2023, Sulo, a manufacturer of bins and containers from recycled materials, committed its decarbonization strategy to the SBTi. This commitment resulted from our long-term collaborative efforts on Sulo's decarbonization plan.

Currently, three of our portfolio companies have committed to the SBTi, and we aim to increase this number as our portfolio companies advance in their decarbonization initiatives.

As an operational and active shareholder, we will continue to bring a personalized and active support to our portfolio companies to get their decarbonization targets certified by 2024/2025.





D&I COMMITMENTS AND INITIATIVES

At Latour Capital, we believe that a diverse workforce and an inclusive environment foster a wide range of perspectives, enriching the company's innovation and decision-making capabilities. This approach also ensures we are attuned to the varied needs of our portfolio companies.

As a signatory of the France Invest Gender Parity Charter, Latour Capital is committed to achieving 40% female representation in its investment teams by 2030. To this end, Latour Capital implemented measures in its recruitment policy to increase the representation of women in its workforce, namely ensuring equal consideration of female and male candidates during recruitment to tackle gender bias head-on.

Thanks to this initiative, we achieved 37.5% representation of women at Latour Capital and in the investment team in 2023. With these measures in place and the promotion of employees, we hope to see an increase of female representation in the coming years, particularly in more senior positions.

Equally important to Latour Capital, is the wellbeing of its employees. As such, all employees regardless of their gender are entitled to parent leave as provided by French law and are encouraged to use the totality of it. Latour Capital also implemented several measures to guarantee optimal working conditions for all employees, such as providing spacious, bright offices and access to an office gym.



37,5%





Diversity in Latour Capital investment team



Latour Capital team excellence is at the heart of our performance-based DNA, and we are deeply convinced that diversity is a pillar of this excellence. With 37.5% women in our teams, we are already proud of the progress we have made and we will continue to increase this proportion, including in senior positions.

> Cédric Bannel Founding Partner

21 20 LATOUR CAPITAL



COOPERATION WITH STAKEHOLDERS

Latour Capital is closely knitted with its network of stakeholders, whether portfolio companies, Limited Partners (LPs) and co-investors. Our day-to-day interactions involve working alongside our portfolio companies but also responding to all forms of questions our investors may have. A symbolic figure is the 50+ LP questionnaires we answered in

2023, and numerous ad-hoc meetings which were held with them in order to expose our general ESG approach and specific action plans with portfolio companies. The feedback gathered from these questionnaires and meetings also allow us to measure our performance against industry standards and work towards improving ourselves.

EDG



We also maintain strong links with our co-investors, as demonstrated by our latest investment alongside Montefiore in the European Digital Group, a digital marketing and transformation services provider. At

the end of 2023, we began discussing the ESG performance of the target in the pre-investment a phase alongside Montefiore and perpetuated regular contact points with our co-investor into the closing and holding phase in 2024. This partnership with Montefiore reflects our habit of working hand-in-hand with our co-investors.



HYGIE31 BPI FRANCE



Another telling example of co-operation bpifrance with our stakeholders is the 'decarbonation' subsidy we were able to unlock for Hygie31's

carbon footprint assessment via our long-time co-investor's ESG team: BPI France. Thanks to our regular interactions with both BPI investment team and ESG team, we co-identified, designed and validated in very few weeks an ambitious carbon footprint measurement approach sponsored by the dedicated "Decarbonaction" BPI program. Indeed, we were able to unlock 60% of the 'décarbonaction' subsidies, allowing the implementation of a Carbon tracking SaaS portal (mobiteep) for Hygie31.



LATOUR CAPITAL

Portfolio

ENGAGEMENT STRATEGY

In line with Latour Capital's operational DNA and holistic risk management, we actively engage on the ESG front throughout all stages of a deal to ensure we assess companies through the prism of ESG risks and opportunities.

- > In 2023, a pre-investment analysis was formalized, standardized and applied on all deals. This preliminary analysis and complementary external due diligence allow Latour Capital to monitor the main sustainability risks of its investments, as well as potential opportunities. Beyond material and residual risks and opportunities, this analysis also assesses the company's capacity to report on PAI indicators and performance on our three promoted ESG characteristics: decarbonization, health and safety, value sharing. We also benchmark performance against main competitors and draw a preliminary five-year roadmap. In this latter exercise we quantify internal/external resources and investment necessary to achieve such a performance.
- > Throughout the ownership period, we roll out the action plan alongside the management with regular contact points including

reviews of ESG performance during quarterly supervisory boards. Some key measures include the appointment of an ESG referent, carbon footprint assessment and creation of decarbonization strategies. In 2023, we also introduced quarterly ESG reportings to track portfolio companies' performance on 3-5 KPIs most material to their business.

> Finally, at exit, an external due diligence evaluates ESG progress and readiness for regulatory developments.

An overview of this approach can be found in the table below and in more depth in our ESG policy (available on our website: https://www.latour-capital.fr/files/documents/LatourCapital-ESGPolicy2024.pdf). At the end of 2023, we formalized the review of our engagement strategy in our ESG policy, which was published Q1 2024.


OVERVIEW OF ESG INTEGRATION IN THE INVESTMENT PROCESS

\vee	\vee	\vee
IN THE PRE INVESTMENT PHASE	DURING THE HOLDING PHASE	AT THE EXIT PHASE
Negative screening with the systematic application of sectoral exclusion criteria*	Appointment of a sustainability referent	Systematic external vendor ESG due diligence
Pre-investment preliminary analysis (content detail can vary)	Creation of a sustainability action plan and corresponding KPIs to monitor (plan reviewed quartely)	Summary of sustainability performance and progress on action plan included in exit memorandum
Systematic external ESG due diligence	Systematic carbon footprint assessment and establishment of decarbonization trajectories using SBTi targets	
Complete ESG analysis: including risk and opportunity analysis, benchmark, PAI reporting capacity, reporting on 3 specific Article 8 KPIs, roadmap	Creation of sustainability-linked remuneration plans for top management and value sharing policies	
Final ESG analysis (including DD) included in investment memorandum	Systematic reporting on PAI indicators and Sustainability Risks, creation of CSR reports	

* Our list of exclusion can be found in our ESG policy

Voting rights

Latour Capital enforces its ESG perspective by actively participating in voting at portfolio company level. As the exclusive representative of our funds, Latour Capital independently manages all voting processes. We meticulously gather and assess information from unlisted companies within our portfolio, ensuring alignment with our ESG objectives. Voting procedures are carried out via mail or in-person, enabling us to cast votes for foreign companies when necessary. We consistently engage in General Meetings of unlisted companies, regardless of ownership thresholds.



Training of portfolio companies

An emblematic point of our engagement strategy is the portfolio-wide "ESG community", which brings together the sustainability managers of all portfolio companies for at least one annual meeting. The aim is to provide a forum for all managers to exchange views on how best to address sustainability from an operational perspective, thereby benefiting from the ideas and best practices of all other companies.

These roundtables are also an opportunity for Latour Capital to provide ESG training to its portfolio companies on specific topics such as understanding and implementing new regulations. During our last session, we used this day with our portfolio companies to first share with them our objectives for the year, namely aligning decarbonization strategies with the Paris agreement and establishing a quarterly ESG performance monitoring system. We also had an external intervention from EY and two focus sessions: one on CSR reports and the other on the SBTi certification.

FUNECAP

FUNECAP Funecap is a European leader

in the funeral infrastructures and services industry. Initially acquired in 2021 through our Latour Capital III fund, we decided to extend our relationship by reinvesting in Funecap in 2023, making them our first Latour Capital IV portfolio company. This was a real turning point as our Latour Capital IV fund's article 8 classification, entailed remodeling our pre-investment analysis and approach during holding phase to promote our 3 ESG characteristics (decarbonization, health & safety, value sharing).

As such, Funecap was our first portfolio company to receive the deepened pre-investment analysis detailed above. The roadmap designed includes:

> In 2023: precise and formalize key ESG issues and set 5-year objectives focusing on carbon/energy (SBTi aligned) and health/safety (align with sector average of 32),

> In 2023/2024: Strengthen performance on gender equality (target Egapro Index >90), ethics & customer satisfaction (build NPS and set targets), and sustainable procurement (analysis of purchases),

> In 2024/2025: publish a simplified CSR report and integrate ESG policies and reporting for recent acquisitions.

Since our reinvestment, we have been working closely with their ESG referent to build a decarbonization strategy: identify emission reduction levers and foster awareness among the company's leadership about the significance of pursuing this decarbonization journey. Funecap has also thoroughly implemented the quarterly reporting system on material issues identified in the roadmap: energy consumption, workplace accident severity rate and NPS.



Taxonomy

To date, a share of 0-10% of our AUM is eligible to the EU Taxonomy while 0% is aligned. We systematically assess the alignment/eligibility potential of targets in pre-investment phase.

With the entry into force of the CSRD, we will strengthen our approach with deepened calculation of eligibility and alignment ratios for our portfolio companies.

Achievement of Article 8 criteria

Since the inception of our Latour Capital IV Article 8 fund, we have prioritized assessing targets' performance on three ESG issues: employee health and safety, value sharing mechanisms, and carbon footprint, both during

the pre-investment phase and throughout the holding phase. In 2023, Funecap was our sole portfolio company in the Latour Capital IV fund. The table below details their performance and our monitoring efforts on these criteria.

V	\vee	\vee	\vee
PROMOTED CHARACTERISTIC	SUB-CHARACTERISTICS	INDICATORS	PORTFOLIO COMPANIES' ACTIONS & PERFORMANCE
ENSURE HEALTH AND	Health and safety	 Health and safety policy or action plan formalized beyond legal requirement (Y/N) 	Portfolio companies have a H&S policies in place and track H&S KPIs
SAFETY OF EMPLOYEES	policy and monitoring	· Frequency rate of accidents at work (rate)	2023 workplace accident frequency rate: 40,6
PROMOTE THE IMPLEMENTATION	Profit sharing mechanisms	· Share of employees benefiting from the capital gain sharing mechanism (%)	Optional employee savings plan (PEE) associated with a Corporate Mutual Fund (FCPE): ~92% of French FTE
OF EMPLOYEE VALUE-SHARING MECHANISMS		· Share of shareholder employees (%)	~92% of employees (FCPE mechanism)
	Shareholding	· Share of capital held by employees (%)	<1%
	Carbon footprint	· Carbon footprint calculation, on scope 1, 2 and 3 (Y/N)	On the French perimeter (70% of Funecap revenues):
ASSESS	assessment		Scope 1: 11 341 tCO ₂ eq Scope 2: 597 tCO ₂ eq Scope 3: 31 627 tCO ₂ eq
AND MONITOR CARBON FOOTPRINT	Carbon emissions	· CO ₂ per €m of revenue (tCO ₂ /m€)	94 tCO₂eq/m€ of revenue (French scope)
	monitoring and reduction	· Greenhouse gas emission reduction target (Y/N)	GHG emission reduction targets being developed



DATA COLLECTION AND ESG REPORTING

A significant initiative we spearheaded in 2023 involved **enhancing our ESG data transmission**. This included streamlining data exchange internally between Latour Capital and portfolio companies, as well as externally with our Limited Partners (LPs). We believe enhanced data transparency and uniformity is crucial to improve the legitimacy of ESG issues and better detect ESG risks and opportunities.

We update our annual ESG questionnaire regularly in line with France Invest guidelines in order to improve the granularity of the data collected. These questionnaires allow us to answer all ad-hoc questionnaires received from LPs, as such we strive to improve the data accuracy of the information shared with our LPs through their 50+ questionnaires.

We also established a targeted quarterly reporting system with portfolio companies on 3-5 KPIs most material to their business models. In this report, portfolio companies also share key challenges encountered and corresponding mitigation actions as well as next key steps. This closer tracking system has been very useful to follow performance

in-between annual questionnaires and better tailor our operational support function. As shareholder, they also provide a basis for discussions during the quarterly review of ESG performance in board meetings.

Another emerging mechanism we are increasingly seeing are loans that include **ESG-linked** margin ratchets. This entails creating a 5-7-year ESG roadmap based on 3 to 5 KPIs specific to each portfolio company. In return, the loan rate is lowered if the objectives are met. The nature of this mechanism requires a yearly independent audit to be conducted to assess the targets' achievement, as such the production of ESG KPIs is timely and precise. Whenever possible, ESG variable compensation of portfolio companies' CEO is aligned with the ESG margin ratchets criteria.

We particularly value these types of sustainability linked loan mechanisms as they allow for an alignment of interests, creating incentives in favour of improved ESG performance, kickstart our operational support much faster and ensure clear ESG data transmission.



NEXT STEP

In 2024, dedicated software solution will be deployed at Latour Capital level, including both financial and ESG metrics. This software will enable us to strengthen our ESG data collection, KPI consolidation, and verification process.

HYGIE31

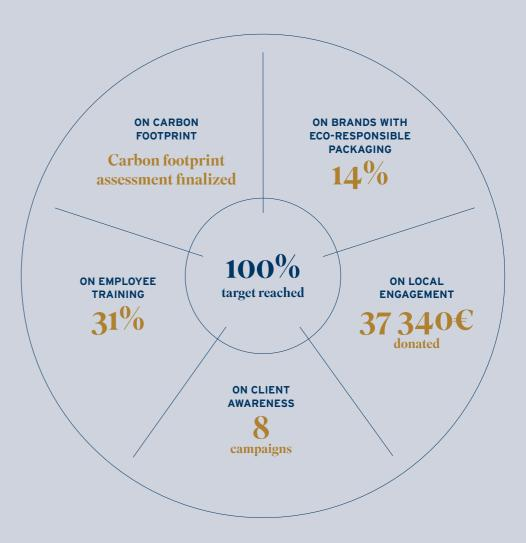
hygie

We included such a ratchet mechanism in the debt raising

process of our 2022 acquisition of Hygie31 alongside co-investor BPI France. The mechanism's implementation was finalized in Q1 2023 with the strong operational support provided by Latour Capital.

As a distributor of pharmaceutical products, Hygie31 selected the following five KPIs most material to their activities: GHG emissions (tCO₂), eco-responsible products (% of brands with eco-responsible packaging) employee training (% of employees trained), client awareness (number of awareness campaigns) and local engagement (donations made to associations).

Beyond the advantage of clear ESG data reporting, the successful landing of these targets unlocks a yearly rebate on the loan repayment of 12,5bps, equivalent to 250kC for Hygie31. This discount was unlocked in 2023 with the achievement of its targets.





As a cornerstone of our 2030 Sustainability Strategy and as an intrinsic consideration for our portfolio companies' industrial profiles, climate change issues hold significant importance for Latour Capital. As such in 2023, Latour Capital committed to work towards aligning its decarbonization journey with the Paris Agreement, taking into account the sectoral specificities of its investments.

To this end, we systematically address climate issues at all stages of a deal process. Prior to an investment being made, companies operating in the fossil fuel sector or directly contributing to global warming are rejected in line with our exclusion policy. A comprehensive climate risk analysis is then systematically conducted in the risk mapping process, examining both transitional and physical risks,

and associated mitigating actions. Once companies are acquired, we conduct a carbon assessment (Scopes 1, 2 and 3) and collaborate with management to devise decarbonization strategies aligned with recommendations and tools from the Science Based Targets initiative (SBTi). We focus on setting near-term science-based targets (~2030) that specify the greenhouse gas emission reduction pathway required at the company level to limit global warming to +1.5°C compared to the beginning of the pre-industrial era. A gap analysis is then carried out to identify supplementary measures to achieve these decarbonization targets. Finally, upon exit, an external ESG vendor due diligence is conducted to assess the greenhouse gas emission reductions facilitated by the implemented measures.

OMNI-PAC



Omni-Pac is a manufacturer of packaging

solutions made from recycled paper acquired in 2021. From the carbon footprint assessment they performed in 2022, a key project we worked on in 2023 was to build a "profitable" decarbonization strategy based on energy consumption optimisation and savings, alongside Omni-Pac's Head of operations.

This included:

- > Establishing hedging mechanisms on the price of gas and electricity for all three industrialsites in France, Germany and the UK,
- > Building a decarbonization trajectory for scope 1&2 emissions aligned with the Paris agreement using the SBTi framework,

> Identifying and assessing action levers to meet these near-term targets, mainly energy efficiency measures (ie. renewing insulation in machinery, optimizing processes in production line, reducing product weight...)

In November 2023, Latour Capital's ESG team visited OmniPac's Elsfleth site in Germany to better understand the ESG CAPEX required for 2024 from a technical point of view (implementation, expected gains) and evaluate the team's ability to deliver on the project, confirming our estimations in terms of associated costs and gains.

Symbolizing the importance of Omni-Pac's decarbonization for Latour, 25% of their 2024 CAPEX are dedicated to ESG issues, particularly decarbonization projects.



Portfolio overview

At portfolio level, scopes 1, 2 and 3 accounted for more than 1 501 524 tCO₂eq in 2023, of which 22% for scope 1&2 (330 138 tCO₂eq).

Given the diverse sectors represented within our portfolio, the calculated carbon footprints vary significantly in terms of intensity (measured in tCO₂eq per unit of turnover), emission type (with scope 3 emissions ranging from 45% to 99%), and feasibility of mitigation

measures (some scope 3 emission sources pose greater challenges).

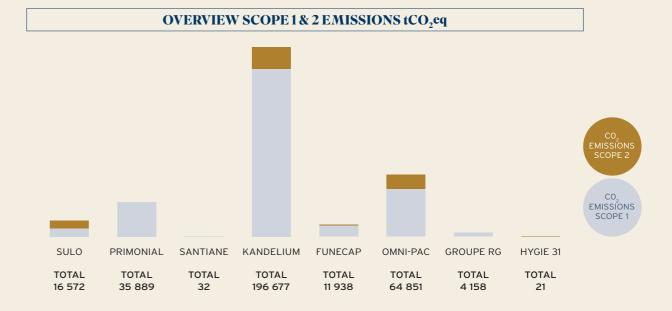
Having assessed portfolio companies' carbon footprint, we focus on setting near-term science-based targets (~2030) that specify the greenhouse gas emission reduction pathway required at the company level to limit global warming to +1,5°C based on the recommendations and tools recognized by the SBTi.

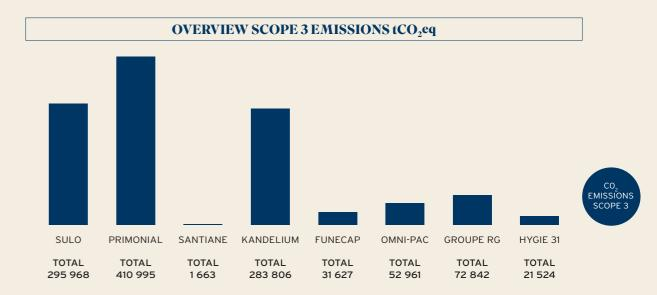


NEXT STEP

In 2024, in line with our 2030 Sustainability Strategy, we will continue to assist our portfolio companies in their decarbonization efforts building on the workstreams started in 2022. For Funecap and Groupe RG, this entails finalizing decarbonization strategies and beginning the implementation phase of decarbonization action levers. Meanwhile, other portfolio companies like Sulo will address their challenging scope 3 emissions, building dedicated strategies to meet their reduction targets. Others like Kandelium will be improving the tracking of their emission reductions, building a model to decorrelate production levels from emissions in order to better monitor their reduction pathway already started in 2022.

TOTAL CO, EMISSIONS (SCOPE 1, 2 & 3) tCO,eq 2023 PRIMONIAL KANDELIUM OMNI-PAC SULO SANTIANE **FUNECAP GROUPE RG** TOTAL TOTAL TOTAL TOTAL TOTAL TOTAL TOTAL TOTAL 312 540 446 884 43 565 117 812 77 000 21 545 1695 480 483





LATOUR CAPITAL

KANDELIUM



Kandelium is a manufacturer of chemical ingredients (barium carbonate, strontium carbonate and sodium percarbonate compounds). Since its acquisition in 2021, Latour

Capital has been working alongside the management to decarbonize its activities in line with the Paris agreement.

Decarbonization targets were first calculated using the recognized SBTi framework to obtain an accurate and enforceable carbon trajectory: $^-5\%$ CO $_2$ scope 1&2 emission reductions per year by 2030 (base year: 2022), with a Net-zero target in 2042. We then supported Kandelium in establishing a decarbonization action plan to reach these targets.

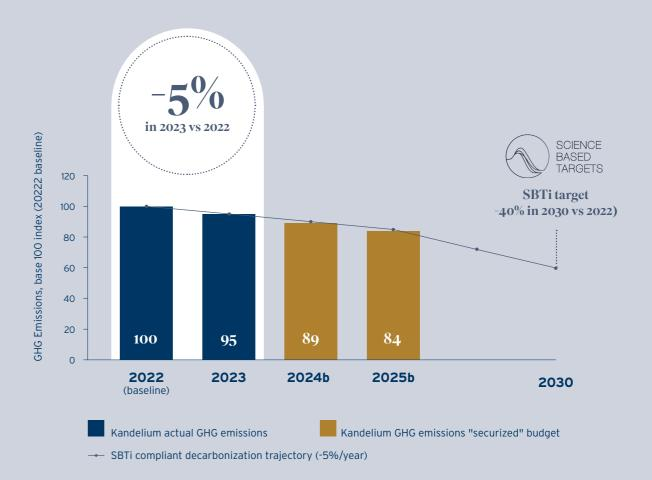
By the end of 2023, Kandelium achieved a like-for-like CO2 reduction of -5% in line with the SBTi trajectory, thanks to various initiatives including the partial shift to green electricity for German and Spanish sites as well as energy efficiency measures such as kilns insulation on the German site.

In addition to the 2023 GHG emissions reduction and from a short-term persective, Kandelium already started to implement additional decarbonization actions that will deliver an additional -11% CO₂ emissions (Scope 1 & 2) reduction by the end of 2025.

To better track CO_2 savings, in 2024 Kandelium will work on a data analytics model which decorrelates CO_2 emissions from external factors variations.



KANDELIUM'S PARIS AGREEMENT ALIGNED DECARBONIZATION PATHWAY





Kandelium's success is a telling case of our ambition to reconcile industrial excellence with sustainable performance. We are proud to see the achievement of significant and profitable CO2 emissions reductions year on year as the materialization of the decarbonization strategy elaborated and implemented alongside the management.

Didier GaudouxSenior Partner



BIODIVERSITY

Our approach to biodiversity is tailored to the materiality of this issue during both the pre-investment and the holding phase. When biodiversity considerations are substantial, we analyze both the direct impact of an activity on biodiversity, as well as its value chain assessing the sourcing of raw materials.

To date, we integrate biodiversity considerations into our initial ESG analysis by evaluating associated risks using tools such as the Key Biodiversity Areas or the World Heritage Outlook, as well as the EU Natura 2000 classification of protected natural areas. Our preliminary findings are then reviewed and completed by the external due diligence when the issue is material. This assessment considers both the risks associated with potential investments, such as proximity to protected natural areas, soil pollution, and risks related to raw material sourcing, as well as opportunities, identifying products and services that contribute to biodiversity protection.

In the holding phase, we monitor biodiversity-related indicators via our annual ESG questionnaire, these KPIs cover exposure to key biodiversity areas; formalization of biodiversity preservation policies; negative impacts and pressures in the area; prevention and mitigation measures.

In 2023, we attended several webinaires dedicated to biodiversity issues. We also investigated latest emerging frameworks and initiatives: the Global Biodiversity Score developed by CDC Biodiversité, the Science Based Targets Network and Taskforce on Nature-related Financial Disclosures.

Due to upcoming regulatory and framework changes and in order to better measure this issue within our portfolio companies, our conclusion is that we need to investigate digital tools that will enable us to regularly assess our portfolio as a whole, as well as our investment opportunities.



NEXT STEP

In an effort to strengthen our biodiversity approach, we will assess various digital tools in 2024 to centralize our analysis of climate and biodiversity risks, along with their potential financial implications during the pre-investment phase and for our portfolio companies.



0%

of Latour Capital's portfolio companies negatively affect biodiversity-sensitive areas



DIVERSITY AND INCLUSION

In line with Latour Capital's internal diversity and inclusion policy, we aim to increase the representation of women in the workforce across our portfolio companies. As such, diversity and inclusion KPIs are assessed at all steps of the investment. In pre-investment phase, we consider existing diversity policies and disclosures. Once in portfolio, we strongly encourage the management to establish measures in favour of the feminization of their workforce and a reduction of the gender pay gap. We systematically track such diversity KPIs through our annual questionnaire.

Improving female representation is particularly key seeing it is becoming a legal requirement in France with the 2021 Rixain law, calling for 30% minimal female representation in governing bodies from 2026 onwards and 40% from 2029.

Currently, the average representation of women at the board level within our portfolio companies stands at 12%, with an average gender pay gap of 14% and 8% of women in top 10 renumerations.

DIVERSITY IN OUR PORTFOLIO COMPANIES





NEXT STEP

In 2024, we aim to improve the performance of our portfolio companies in the realm of diversity and inclusion, particularly when this topic is one of the most material.

This applies to our latest acquisition, EDG, a digital marketing services provider.

At the end of 2023, EDG proposed to include the "female representation among the top 100 earners" KPI as a ESG margin ratchet criteria (as a part of a Sustainability linked loan), in order to prioritize the goal to increase the number of women in senior and highest paid positions.

SULO

SULO®

Following Latour Capital's 2018 acquisition, Sulo, a manufacturer of bins and containers, has incorporated a diversity KPI into their quarterly reporting, em-

phasizing its significance as one of their sustainability strategy's key objectives alongside GHG emissions (tCO_2) and recycled materials (% of recycled plastics).

As such, Sulo tracks the share of women in the business unit management teams (>28% in 2023), setting an ambitious target of at least 50% of appointments to management positions should go to women in 2024.







LATOUR CAPITAL ESG PERFORMANCE SCORE-CARD

TO TRACK OUR PORTFOLIO COMPANIES' PROGRESS, WE INTRODUCED A SCORE-CARD SYSTEM TO TRACK PERFORMANCE ON KEY ESG ISSUES. WE PRESENT THE 2022-2023 RESULTS BELOW.

	\bigvee	\vee	\vee
	CATEGORIES	2022	2023
	Appoint ESG manager	100%	100%
GENERAL	Perform quarterly and annual CSR reporting	100%	100%
GENERAL	Formalize CSR strategy/policy	100%	100%
	General criteria average performance	100%	100%
	Perform carbon footprint	80%	90%
	Decarbonization pathway	60%	50%
	GHG reduction strategy/initiatives in place	70%	63%
	SBTi commitment	20%	38%
ENVIRONMENTAL	Waste management policy	20%	25%
	Water management policy	10%	13%
	Formalised biodiversity strategy	10%	13%
	Environmental criteria average performance	39%	42%
	Health and safety policy	60%	63%
	Tracking of H&S indicators	90%	88%
200141	40% female representation at board level	10%	25%
SOCIAL	Profit sharing scheme for employees	50%	50%
	Responsible procurement approach	40%	50%
	Social criteria average performance	50%	55%
	CSR discussed at board level	70%	100%
COVERNANCE	Code of conduct	70%	88%
GOVERNANCE	CSR criteria in CEO's compensation scheme	40%	75%
	Governance criteria average performance	60%	88%
AVERAGE ESG I	PERFORMANCE ACROSS ALL CATEGORIES	62%	71%



STATEMENT ON PRINCIPAL ADVERSE IMPACT INDICATORS

	\vee		\vee	\vee	\vee	\vee	\vee
	ADVEF STAINA INDICA	BILITY	METRIC	IMPACT 2022	IMPACT 2023	EXPLANATION	ACTIONS TAKEN, AND ACTIONS PLANNED, AND TARGETS SET FOR THE NEXT REFERENCE PERIOD
			SCOPE 1 GHG EMISSIONS (tCO ₂ eq)	265 589	205 648	79% coverage, Primonial and Gutor excluded. Funecap: French perimeter only.	Latour Capital is committed to considering climate change issues throughout the investment process and
		SNOISS	SCOPE 2 GHG EMISSIONS (tCO ₂ eq)	82 081	36 121		progressively measuring the carbon footprint of the portfolio companies. Since 2021, Latour Capital has been carrying out a systematic carbon assessment on its portfolio.
	1.	GHG EMISSIONS	SCOPE 3 GHG EMISSIONS (tCO ₂ eq)	531 674	588 356		In the coming years, Latour Capital will continue to define with its portfolio companies action plans to reduce GHG emissions, in line with the
SIONS			TOTAL GHG EMISSIONS (tCO ₂ eq)	879 344	830 125		progressive decarbonization trajectory as defined by the international objectives of the Paris Agreement.
GREENHOUSE GAS EMISSIONS	2.	CARBON FOOTPRINT	CARBON FOOTPRINT	369,2 tCO₂eq/€M invested	334,0 tCO₂eq/€M invested	79% coverage, Primonial and Gutor excluded. Funecap: French perimeter only.	Since 2021, Latour Capital has been carrying out a systematic carbon assessment on its portfolio. Latour Capital favors the setting of decarbonization targets based on the recommendations and tools developed by the internationally recognized Science Based Target initiative (SBTi). Latour Capital focuses
g	3.	GHG INTENSITY OF INVESTEE COMPANIES	GHG INTENSITY OF INVESTEE COMPANIES	471,6 tCO₂eq/€M of revenue	454,8 tCO₂eq/€M of revenue		on setting near-term science- based targets (~2030) that specify the GHG emission reduction pathway required at the company level to limit global warming to +1.5°C compared to the beginning of the pre- industrial era.
	4.	EXPOSURE TO COMPANIES ACTIVE IN THE FOSSIL FUEL SECTOR	Share of investments in companies active in the fossil fuel sector	0%	0%	100% coverage	Latour Capital has a strict sectoral exclusion policy, which ensures that no portfolio companies is active in the fossil fuel sector.

	\vee		\vee	\vee	\vee	V	\vee
	ADVEF STAINA INDICA	BILITY	METRIC	IMPACT 2022	IMPACT <u>2023</u>	EXPLANATION	ACTIONS TAKEN, AND ACTIONS PLANNED, AND TARGETS SET FOR THE NEXT REFERENCE PERIOD
SE GAS EMISSIONS	5.	SHARE OF NON-RENEWABLE ENERGY CONSUMPTION AND PRODUCTION	Share of non- renewable energy consumption and non-renewable energy production of investee companies (percentage of total energy sources)	Share of non-renewable energy consumption: 85,9% Share of non-renewable energy production: 100%	Share of non-renewable energy consumption: 85,6% Share of non-renewable energy production: 70,4%	63% coverage. Primonial, Hygie31 and Gutor excluded.	Latour Capital's commitment to setting decarbonization goals for its portfolio companies also comes through the development of Green Electricity purchasing. Share of non-renewable energy consumption has already started to decrease and will continue to do so in the next few years.
GREENHOUSE	6.	ENERGY CONSUMPTION PER INTENSITY PER HIGH IMPACT CLIMATE SECTOR	Energy consumption in GWh per million EUR of revenue of investee companies, per high impact climate sector	1,19 GWh/€M of revenue	0,85 GWh/€M of revenue	100% coverage	Latour Capital's commitment to setting decarbonization goals for its portfolio companies also comes through the implementation of energy efficiency action plans, in particular for investees operating in the most emissive sectors.
BIODIVERSITY	7.	ACTIVITIES NEGATIVELY AFFECTING BIODIVERSITY- SENSITIVE AREAS	Share of investments in investee companies with sites/operations located in or near to biodiversity-sensitive areas where activities of those investee companies negatively affect those areas	0%	0%		Latour Capital systematically performs an ESG due diligence for each investment of the managed funds. As with other environmental indicators, biodiversity is one of the themes addressed in the due diligence process when the issue is material. In the next few years, Latour will continue to strengthen its biodiversity risk assessment approach
WATER	8.	EMISSIONS TO WATER	Tonnes of emissions to water generated by investee companies per million EUR invested, expressed as a weighted average	0,00 t	0,00 t	96% coverage, Gutor excluded.	In the context of biodiversity due diligence, Latour Capital monitors the contribution of the preservation of terrestrial, freshwater and marine ecosystems in the "key biodiversity areas".
WASTE	9.	HAZARDOUS WASTE AND RADIOACTIVE WASTE RATIO	Tonnes of hazardous waste and radioactive waste generated by investee companies per million EUR invested, expressed as a weighted average	0,12 t per €M invested	0,40 t per €M invested	57% coverage. Groupe RG, Primonial, Hygie31 and Gutor excluded.	On a yearlys basis, Latour Capital collects waste management indicators from its portfolio companies. In the next few years, the priority is to reach a 100%coverage rate.
SOCIAL AND EMPLOYEE MATTERS	10.	VIOLATIONS OF UNGC PRINCIPLES AND OECD GUIDELINES FOR MULTINATIONAL ENTERPRISES	Share of investments in investee companies that have been involved in violations of the UNGC principles or OECD Guidelines for Multinational Enterprises	0%	0%	96% coverage, Gutor excluded.	Latour Capital is collecting and tracking this KPI in both pre-investment and holding period. The target is 0%.

LATOUR CAPITAL

\bigvee			\vee	\vee	\vee	\vee	\vee
ADVERSE SUSTAINABILITY INDICATOR		ABILITY	METRIC	IMPACT 2022	IMPACT 2023	EXPLANATION	ACTIONS TAKEN, AND ACTIONS PLANNED, AND TARGETS SET FOR THE NEXT REFERENCE PERIOD
	11.	LACK OF PROCESSES AND COMPLIANCE MECHANISMS TO MONITOR COMPLIANCE WITH UNGC PRINCIPLES AND OECD GUIDELINES FOR MNE	Share of investments in investee companies without policies to monitor compliance with or grievance/complaints mechanisms to address violations of the UNGC principles or OECD Guidelines for Multinational Enterprises	16,3%	19,5%	96% coverage, Gutor excluded.	Latour Capital is collecting and tracking this KPI in both pre-investment and holding period. The target is 0%.
YEE MATTERS	12.	UNADJUSTED GENDER PAY GAP	Average unadjusted gender pay gap of investee companies	18,7%	15,3%		Deeply concerned about the gender equality, Latour Capital monitors the pay gap of its investees through the annual ESG questionnaire.
SOCIAL AND EMPLOYEE MATTERS	13.	BOARD GENDER DIVERSITY	Average ratio of female to male board members in investee companies, expressed as a percentage of all board members	11,5%	12,2%		Latour Capital has signed the France Invest Parity Charter, thus publicly committing itself to measuring parity in its teams and portfolio and promoting parity. The ambition of this Charter is to reach 40% women in the investment teams and 30% women in the management committees of the holdings by 2030. The first objective has been achieved in 2022.
	14.	EXPOSURE TO CONTROVERSIAL WEAPONS	Share of investments in investee companies involved in the manufacture or selling of controversial weapons	0%	0%	100% coverage	Latour Capital has a strict sectoral exclusion policy, which ensures that no portfolio companies is active in the arms industry (production or distribution of anti-personnel mines or cluster bombs).
WASTE	15.	NON-RECYCLED WASTE RATIO	Non-recycled waste ratio	66,6 t/€M invested	13,8 t/€M invested	52% coverage. Santiane, Groupe RG, Primonail, Hygie31 and Gutor excluded.	On a yearlys basis, Latour Capital collects waste management indicators from its portfolio companies. In the next few years, the priority is to reach a 100%coverage rate.
SOCIAL AND EMPLOYEE MATTERS	16.	RATE OF ACCIDENTS	Rate of recordable work-related injuries	0,028	0,033	79% coverage. Primonial and Gutor excluded.	When the issue is material (industrial activities for instance), Latour Capital is tracking this KPI on a monthly basis. Specific rate of accidents reduction targets have been for several portfolio companies.



CROSS-REFERENCE TABLE

ARTICLE 29 - ENERGY AND CLIMATE LAW	SFDR REGULATION	SECTION / PAGES
1. General approach of the entity to the consideration of ESG criteria	Article 3 - Transparency of sustainability risk policies	p.5 ; p.13
2. Internal means to contribute to the transition		section Latour sus- tainability approach : p.13-25
3. ESG governance within the financial entity	Article 5 - Transparency of remuneration policies in relation to the integration of sustainability risks	p.16, 17
4. Engagement strategy with issuers or managers		p.15-31
5. Alignment with the EU Taxonomy		p.30
6. Alignment strategy with the international objectives of the Paris Agreement	Article 4 - Transparency of adverse sustainability impacts	p.18, 19 ; p.34-39
7. Biodiversity alignment strategy		p.40-41
8. Integration of ESG risks in risk management	Article 3 - Transparency of sustainability risk policies Article 4 - Transparency of adverse sustainability impacts	p.48-50
9. Improvement plan		p.13



LATOUR CAPITAL 104 Avenue des Champs Elysées 75008 Paris Tel (33) 1 40 62 30 00



Didier GaudouxSenior Partner
dgaudoux@latour-capital.com



Quentin FaulconnierESG Director
qfaulconnier@latour-capital.com



Camille Defaye
Partner, CFO and Head of Investor Relations
cdefaye@latour-capital.com

